Assessment of the Impact of Community Engagement Faculty Report

Purpose: to assess the impact of faculty members' experiences with community engagement and Service-Learning partnerships over the past year.

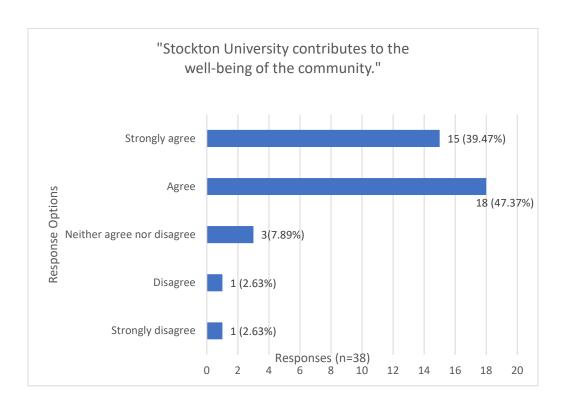
Response rate: 38 surveys were completed

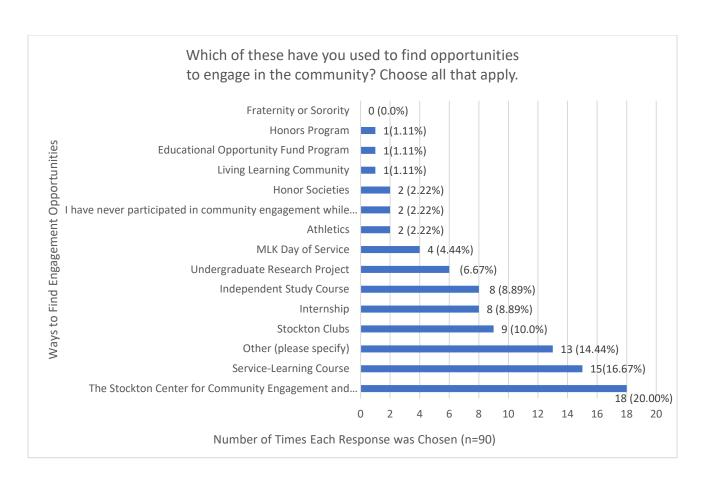
Survey method: online via Qualtrics survey.

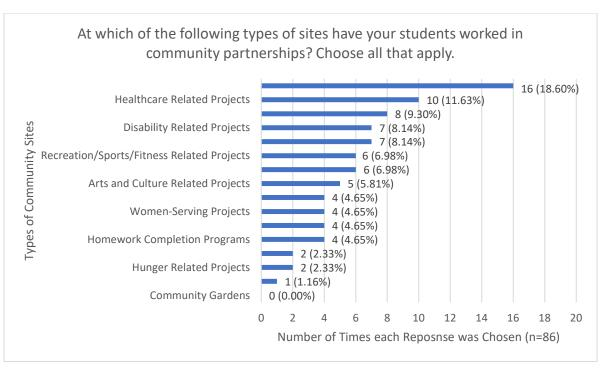
Data collection period: April through May of 2023

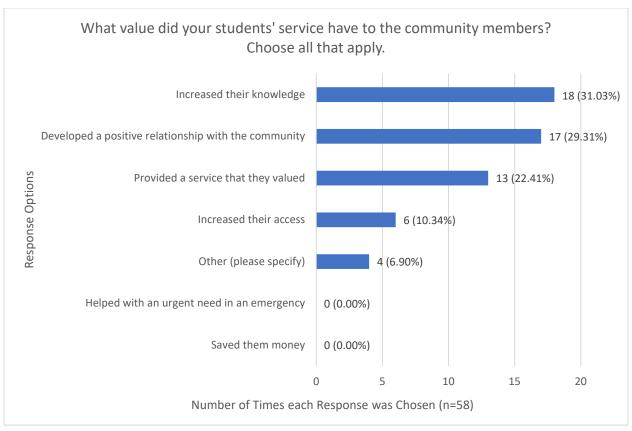
Sampling method: Non-probability sampling

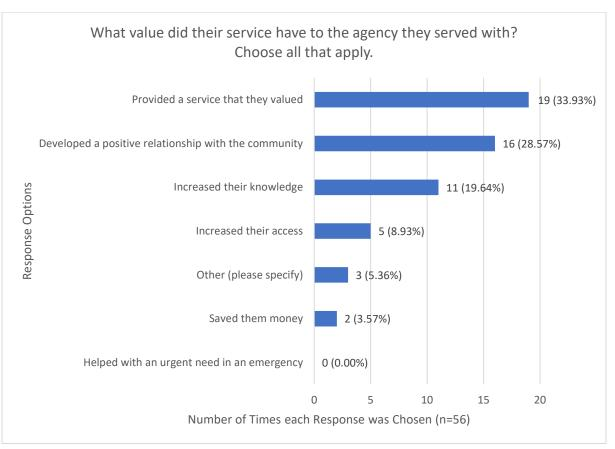
The 2023 Impact of Community Engagement on Faculty survey was distributed via the StockTalk listserv at Stockton University. The survey asked faculty about their participation in community engagement activities and the experiences that they had in FY 23. The results are displayed in the charts below.

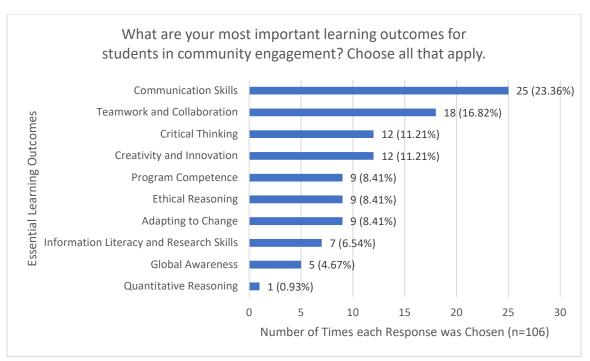


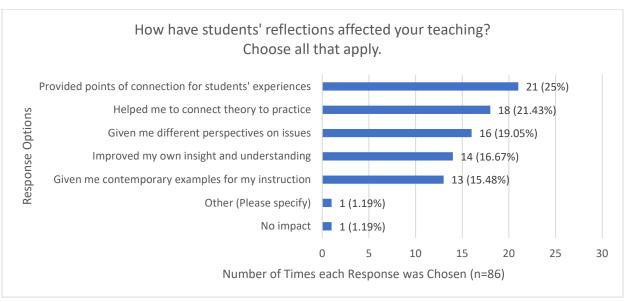


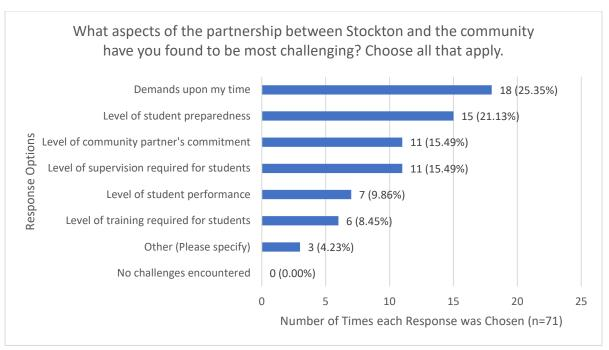


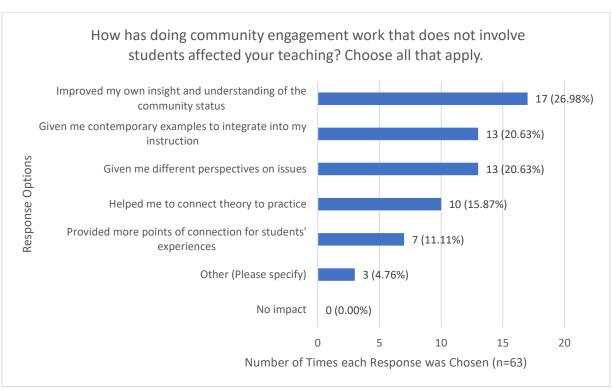


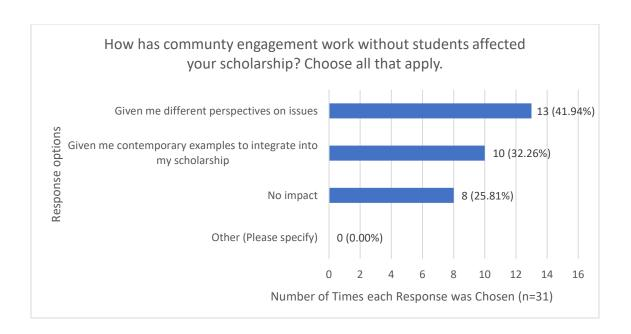












Conclusion

The results of the faculty surveys indicate that most of the respondents (n=33) agree or strongly agree that Stockton University contributes to the well-being of the community. When asked how faculty access community engagement opportunities, the SCCESL and Service-Learning classes were chosen most often (n=33). Of the faculty who responded, 18 believed that their students' engagement work increased the community's knowledge, and 17 believed that the students developed a positive relationship with the community. Communication (n=25) and Teamwork and Collaboration (n=18) were the ELOs chosen most often as the most important learning outcomes for their students.

Assessment of the Impact of Community Engagement Staff Report

Purpose: to assess the impact of faculty members' experiences with community engagement and Service-Learning partnerships over the past year.

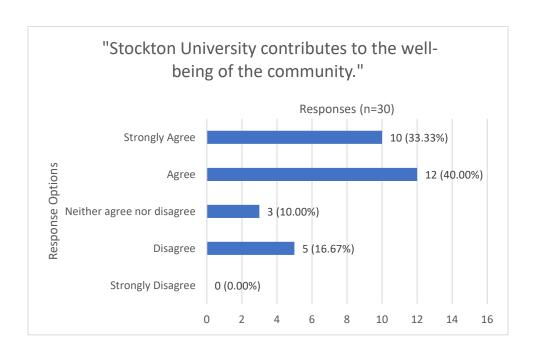
Response rate: 30 surveys were completed

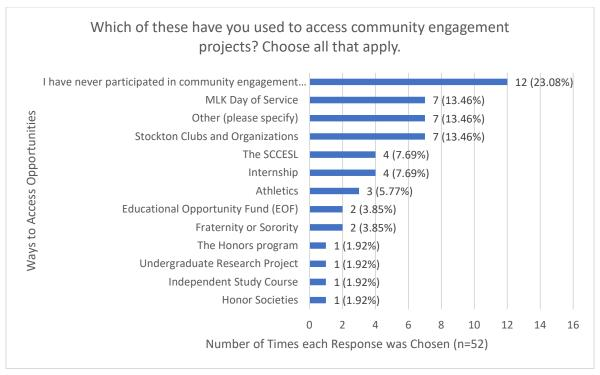
Survey method: online via Qualtrics survey.

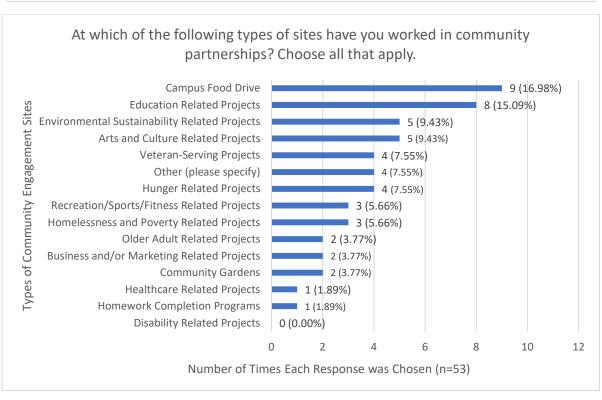
Data collection period: April through May of 2023

Sampling method: Non-probability sampling

The 2023 Impact of Community Engagement on Staff survey was distributed via the StockTalk listserv at Stockton University. The survey asked staff about their participation in community engagement activities and the experiences that they had in FY 23. The results are displayed in the charts below.







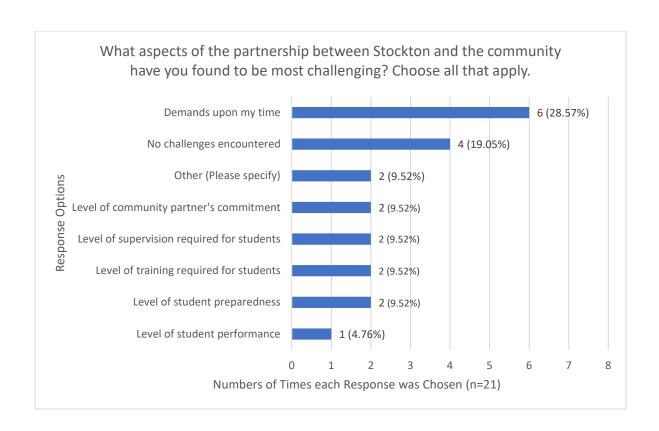


Table 2. Frequency distribution of staff perceptions of the impact of community engagement. "My activity in the community"						
		Strongly				Strongly
	n	agree	Agree	Neutral	Disagree	disagree
Has been valuable to						
me	14	9 (64.29%)	5 (35.71%)	0 (0.00%)	0 (0.00%)	0 (0.00%)
Benefited the students						
I may encounter at						
Stockton	14	9 (64.29%)	4 (28.57%)	1 (7.14%)	0 (0.00%)	0 (0.00%)
Helped me to offer diversity in my role at						
Stockton	14	7 (50%)	5 (35.71%)	2 (14.29%)	0 (0.00%)	0 (0.00%)
Taught me new ways to						
address challenges	14	5 (35.71%)	2 (14.29%)	6 (42.86%)	1 (7.14%)	0 (0.00%)
Broadened my						
experiences	14	9 (64.29%)	5 (35.71%)	0 (0.00%)	0 (0.00%)	0 (0.00%)
Contributed to my						
scholarly agenda	14	3 (21.43%)	2 (14.29%)	8 (57.14%)	1 (7.14%)	0 (0.00%)

Conclusion

Of the staff who completed the Impact of Engagement on Staff survey, most felt that their experiences benefited them in many ways, evidenced by the positive responses in Table Two. The SCCESL looks forward to creating more opportunities for Stockton University staff to engage with the community in ways that are meaningful to them.